

Make A Paper Boat!




Start with a square piece of











Now your paper is turned entirely inside out. This is the bottom of your boat.



Remember to be gentle when shaping the deck.



Flip the boat over, and use your fingers to gently lift and shape the boat's "deck" at each end.



Now your boat is complete!

